

Fire, Chokhmah חכמה

A special blessing can be made when we move from one kind of wine to a higher quality wine or liquor:

who is good and does good hatov v'hametiv

Briyah בריה

World of Creation Creating Something from Nothing

Air, Binah בינה

About the four elements:

The order here reflects standard medieval science. However, in Kabbalah, the usual order is: water-Chokhmah, fire-Gevurah, air-Tiferet, earth-Malkhut.

> עצירה Yetsirah World of Formation Crafting One Thing From Another Thing

Water, Tiferet תפראת

Some people being or end the seder with grains that grow in Israel: barley, crackers from wheat, etc.

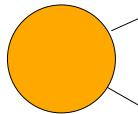
> עשיה Asiyah World of Doing and Making

Earth, Malkhut, Shekhinah _ דרי Fruit

tastes like scotch

אצילות Atsilut Emanation, Birthing Being Next To God

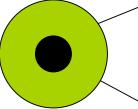
8. Level beyond physical fruit enjoy sweet smells like cinnamon, bay leaf, or special



drop of white

6. Fruit completely edible No Shells Open on all levels

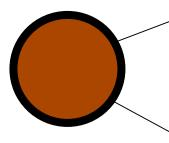
eat apples, pears, oranges, grapes



4. Fruit with a pit: Shell on the inside

Inner Defenses

eat olives, date, avocado, cherry



3. white with a drop of red

5. half red

half white

יין WINE

Drink wine at the

beginning of each

level, starting from

7. red with a

the bottom

2. Fruit with hard outside shell Outer Defenses

eat walnuts, almonds, coconuts, pomegranates

Sweetest All-Purpose Blessing After Eating:

Blessed be you YHVH our God Ruler of the World, who created many souls and what they lack, for everything you created, to give life through them to the soul/being of all life. Blessed be the Life of the Worlds.



1. all white make the blessing here for all 4 cups

The One-Page Save-The-Trees Tu Bish'vat Haggadah

by Rabbi David Seidenberg © 2004, copy freely rebduvid86@hotmail.com

Sod orr

Secret, Transcendent Mysticism, Kabbalah

How to do the seder

For each level:

- 1. Drink the wine
- 2. Learn a Torah text
- 3. Eat the fruit
- 4. Share songs, poems and meditations

דרש D'rash

Mythic Midrashic Poetry, Anagogy

blessings for smelling:

fruit: borei re'ach tov bapeirot trees: borei `atsey b'samim plants: borei isvay b'samim prepared spices: borei miney b'samim

Remez רמו

Moral, Ethical Parable, Allegory

blessings for eating:

wine: borei p'ri hagafen drinks: shehakol nihyeh bid'varo tree fruit: borei p'ri ha`ets grains: borei miney m'zonot vegetables and fruit of perennials: borei p'ri ha'adamah

P'shat

Simple Literal

Some people start the seder with washing and *hamotsi* — the blessing over bread, and end with *birkat hamazon*. If you do this then there will be 15 steps, including teaching at each level, corresponding to π^{n_2} =Tu